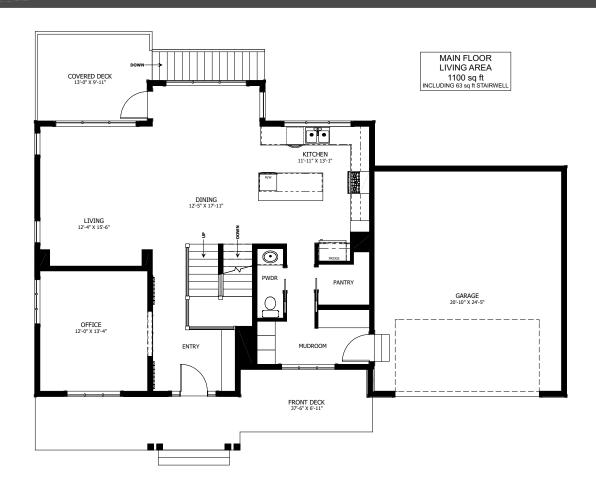


THE LUSSIER

3 BED - 3.5 BATH

59'-0" x 40'-6"



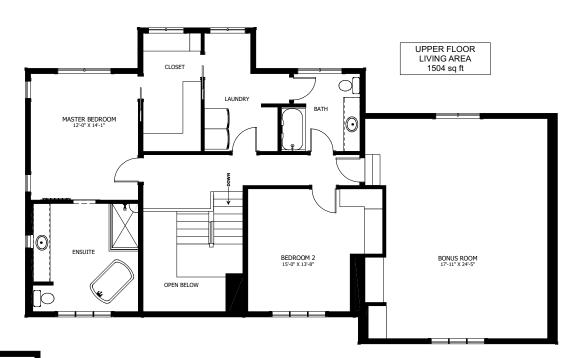


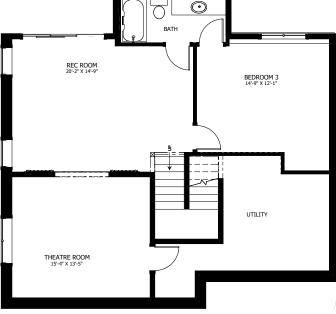
FLOOR PLAN HIGHLIGHTS:

- LARGE MUDROOM
- KITCHEN ISLAND WITH EATING BAR
- MASTER ENSUITE WITH SOAKER TUB AND SHOWER
- LARGE WALK-IN CLOSET WITH LAUNDRY ACCESS

OPTIONAL UPGRADES:

- DEVELOPED BASEMENT WITH REC. ROOM, BEDROOM, & BATH
- Vaulted Ceiling in Kitchen, Dining, & Living
- SECOND SINK IN ENSUITE
- GAS FIREPLACE IN LIVING ROOM





BASEMENT LIVING AREA 1165 sq ft

